

Ina V.S. Mullis Michael O. Martin Pierre Foy Dana L. Kelly Bethany Fishbein





# TIMSS 2019 International Results in Mathematics and Science

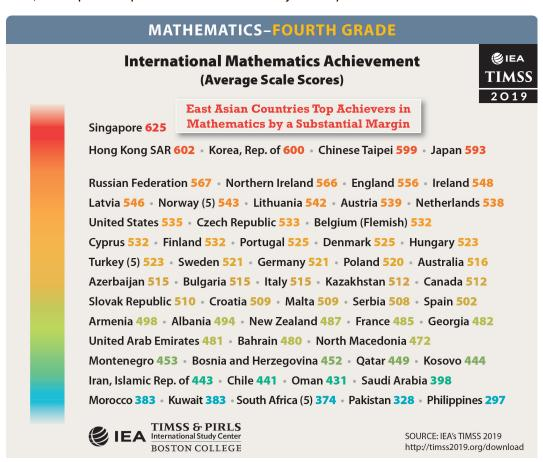
# **HIGHLIGHTS**

## Countries' Achievement in Mathematics and Science



#### **COUNTRIES' AVERAGE ACHIEVEMENT IN TIMSS 2019**

East Asian countries—Singapore, Chinese Taipei, Korea, Japan, and Hong Kong SAR—were the top performers. In mathematics, led by Singapore, the five East Asian countries outperformed the other TIMSS countries by substantial margins in fourth and eighth grades. In science at both grades, Singapore, Chinese Taipei, Korea, and Japan also performed well and were joined by the Russian Federation and Finland.





1

#### **MATHEMATICS-EIGHTH GRADE**

# International Mathematics Achievement (Average Scale Scores)



East Asian Countries Top Achievers in Mathematics by a Substantial Margin

Singapore 616 • Chinese Taipei 612 • Korea, Rep. of 607 Japan 594 Hong Kong SAR 578

Russian Federation 543 • Ireland 524 • Lithuania 520 • Israel 519
Australia 517 • Hungary 517 • United States 515 • England 515
Finland 509 • Norway (9) 503 • Sweden 503 • Cyprus 501 • Portugal 500
Italy 497 • Turkey 496 • Kazakhstan 488 • France 483 • New Zealand 482
Bahrain 481 • Romania 479 • United Arab Emirates 473 • Georgia 461
Malaysia 461 • Iran, Islamic Rep. of 446 • Qatar 443 • Chile 441
Lebanon 429 • Jordan 420 • Egypt 413 • Oman 411 • Kuwait 403
Saudi Arabia 394 • South Africa (9) 389 • Morocco 388



SOURCE: IEA's TIMSS 2019 http://timss2019.org/download



#### SCIENCE-FOURTH GRADE

#### **International Science Achievement** (Average Scale Scores)



```
Singapore and Korea
Singapore 595 • Korea, Rep. of 588
                                    Top Achievers in Science
Russian Federation 567 • Japan 562
Chinese Taipei 558 • Finland 555 • Latvia 542 • Norway (5) 539
United States 539 • Lithuania 538 • Sweden 537 • England 537
Czech Republic 534 • Australia 533 • Hong Kong SAR 531 • Poland 531
Hungary 529 • Ireland 528 • Turkey (5) 526 • Croatia 524 • Canada 523
Denmark 522 • Austria 522 • Bulgaria 521 • Slovak Republic 521
Northern Ireland 518 • Netherlands 518 • Germany 518 • Serbia 517
Cyprus 511 • Spain 511 • Italy 510 • Portugal 504 • New Zealand 503
Belgium (Flemish) 501 • Malta 496 • Kazakhstan 494 • Bahrain 493
Albania 489 • France 488 • United Arab Emirates 473 • Chile 469 • Armenia 466
Bosnia and Herzegovina 459 • Georgia 454 • Montenegro 453 • Qatar 449
Iran, Islamic Rep. of 441 • Oman 435 • Azerbaijan 427 • North Macedonia 426
Kosovo 413 · Saudi Arabia 402 · Kuwait 392 · Morocco 374
```



SOURCE: IEA's TIMSS 2019 http://timss2019.org/download

#### SCIENCE-EIGHTH GRADE

#### **International Science Achievement** (Average Scale Scores)



**East Asian Countries** Singapore 608

**Top Achievers in Science** 

South Africa (5) 324 • Pakistan 290 • Philippines 249

Chinese Taipei 574 • Japan 570 • Korea, Rep. of 561

Russian Federation 543 • Finland 543 • Lithuania 534 • Hungary 530

Australia 528 • Ireland 523 • United States 522 • Sweden 521 • Portugal 519

England 517 • Turkey 515 • Israel 513 • Hong Kong SAR 504 • Italy 500

New Zealand 499 • Norway (9) 495 • France 489 • Bahrain 486 • Cyprus 484

Kazakhstan 478 · Qatar 475 · United Arab Emirates 473 · Romania 470

Chile 462 • Malaysia 460 • Oman 457 • Jordan 452

Iran, Islamic Rep. of 449 • Georgia 447 • Kuwait 444 • Saudi Arabia 431

Morocco 394 • Egypt 389 • Lebanon 377 • South Africa (9) 370



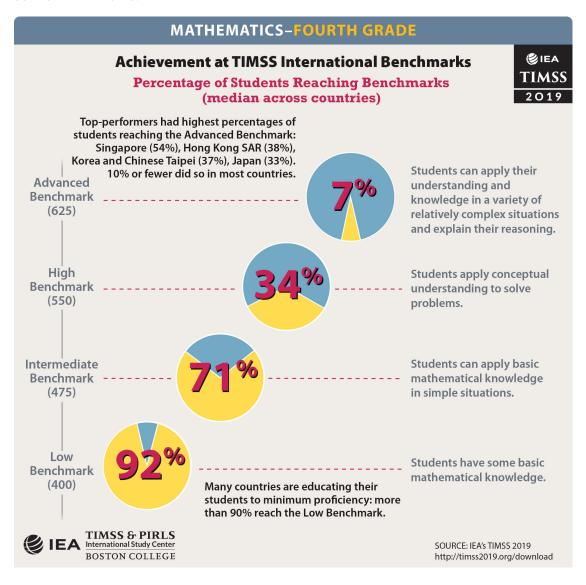
SOURCE: IEA's TIMSS 2019 http://timss2019.org/download





#### INTERNATIONAL BENCHMARKS

Across countries, only small percentages of students reached the Advanced International Benchmarks. However, top-performing countries had high percentages reaching the advanced level. On a positive note, most TIMSS countries are educating high percentages of their students to at least the Low International Benchmarks.





#### **MATHEMATICS-EIGHTH GRADE Ø**IEA **Achievement at TIMSS International Benchmarks TIMSS Percentage of Students Reaching Benchmarks** 2019 (median across countries) Top-performers had highest percentages of students reaching the Advanced Benchmark: Singapore (51%), Chinese Taipei (49%), Korea (45%), Japan (37%), Hong Kong SAR (32%). Students can apply and 10% or fewer did so in most countries. Advanced reason in a variety of Benchmark problem situations, solve (625)linear equations, and make generalizations. Students can apply their High understanding and Benchmark knowledge in a variety of (550)relatively complex situations. Intermediate Students can apply basic Benchmark mathematical knowledge (475)in a variety of situations. Students have some Low knowledge of whole **Benchmark** numbers and basic graphs. (400)TIMSS & PIRLS International Study Center SOURCE: IEA's TIMSS 2019 BOSTON COLLEGE http://timss2019.org/download



#### SCIENCE-FOURTH GRADE **Ø**IEA **Achievement at TIMSS International Benchmarks** TIMSS **Percentage of Students Reaching Benchmarks** (median across countries) Top-performers had highest percentages of students reaching the Advanced Benchmark: Singapore (38%), Korea (29%), Russian Federation (18%), Japan (17%). Students communicate 10% or fewer did so in most countries. **Advanced** their understanding of **Benchmark** life, physical, and Earth (625)sciences and demonstrate some knowledge of the process of scientific inquiry. High Students communicate and **Benchmark** apply knowledge of life, (550)physical, and Earth sciences. Intermediate Students show knowledge Benchmark and understanding of some (475)aspects of science. Students show limited Low understanding of scientific **Benchmark** concepts and limited (400)knowledge of foundational Many countries are educating their students to minimum proficiency: more science facts. than 90% reach the Low Benchmark. TIMSS & PIRLS International Study Center SOURCE: IEA's TIMSS 2019 BOSTON COLLEGE http://timss2019.org/download




#### **SCIENCE-EIGHTH GRADE Ø**IEA **Achievement at TIMSS International Benchmarks** TIMSS **Percentage of Students Reaching Benchmarks** 2019 (median across countries) Top-performers had highest percentages of students reaching the Advanced Benchmark: Singapore (48%), Chinese Taipei (29%), Japan and Korea (22%). 10% or fewer Students communicate did so in most countries. Advanced understanding of concepts **Benchmark** related to biology, chemistry, (625)physics, and Earth science in a variety of contexts. Students apply High understanding of concepts **Benchmark** from biology, chemistry, (550)physics, and Earth science. Students show and apply Intermediate Benchmark some knowledge of biology and the physical sciences. (475)Students show limited understanding of scientific Low principles and concepts **Benchmark** and limited knowledge of (400)science facts. TIMSS & PIRLS International Study Center SOURCE: IEA's TIMSS 2019 BOSTON COLLEGE http://timss2019.org/download

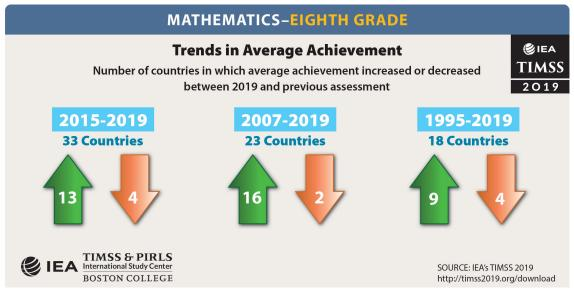




#### TRENDS IN ACHIEVEMENT

TIMSS trends show more improvements than declines in average achievement in both the long term—since 1995 and 2007—and the short term—since 2015. The exception was science at the fourth grade where there were as many declines as improvements in the short term.





#### SCIENCE-FOURTH GRADE

#### **Trends in Average Achievement**

Number of countries in which average achievement increased or decreased between 2019 and previous assessment



2015-2019 44 Countries



2007-2019 21 Countries 1995-2019 16 Countries

TIMSS & PIRLS
International Study Center
BOSTON COLLEGE

SOURCE: IEA's TIMSS 2019 http://timss2019.org/download

#### **SCIENCE-EIGHTH GRADE**

#### **Trends in Average Achievement**

Number of countries in which average achievement increased or decreased between 2019 and previous assessment



**2015-2019 33 Countries** 



2007-2019 23 Countries 1995-2019 18 Countries






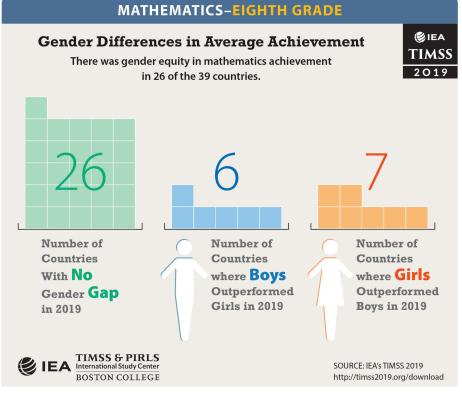
SOURCE: IEA's TIMSS 2019 http://timss2019.org/download



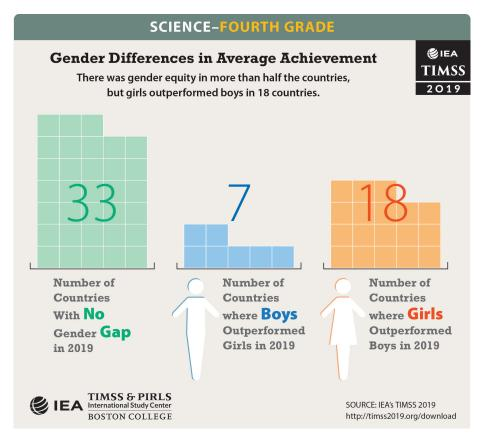
#### **ACHIEVEMENT BY GENDER**

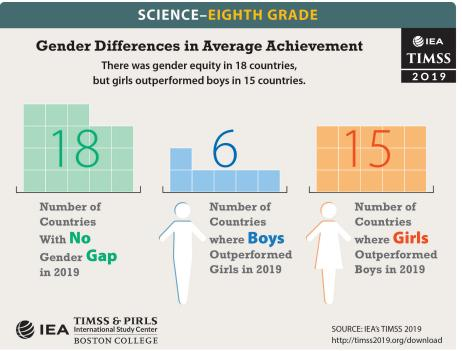
Nearly half the countries had gender equity in average mathematics and science achievement. However, in mathematics, boys outperformed girls in nearly half the countries at the fourth grade. In science, girls outperformed boys in 18 countries at the fourth grade and 15 countries at the eighth grade.









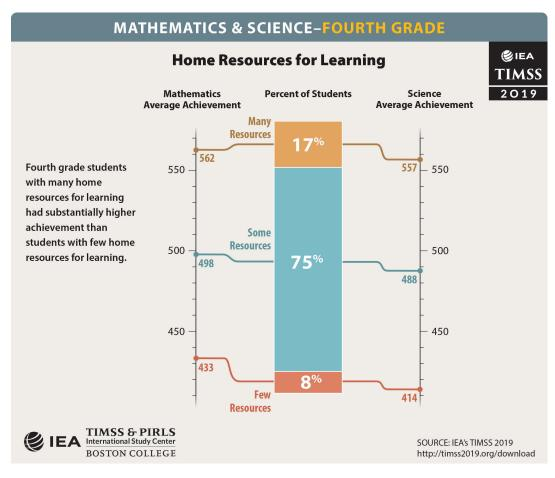


# **Home and School Contexts**

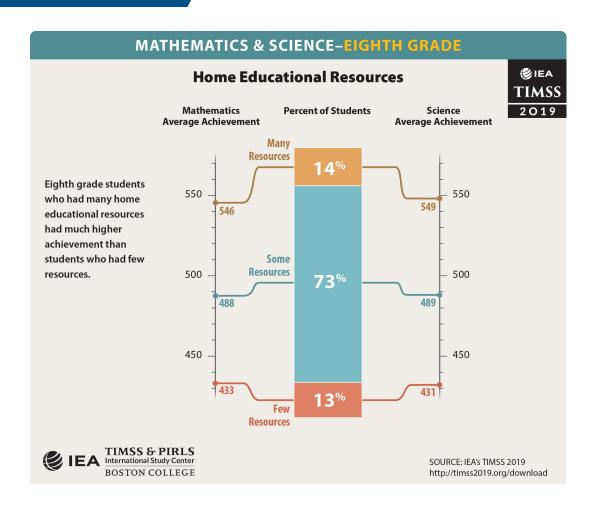


# **HOME EDUCATIONAL RESOURCES**

Students from homes with more educational resources, such as books, an internet connection, and parents with higher levels of education, had higher average achievement in mathematics and science at both grades.





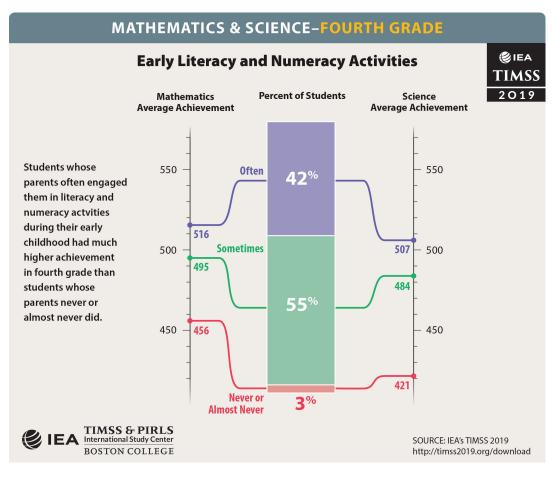




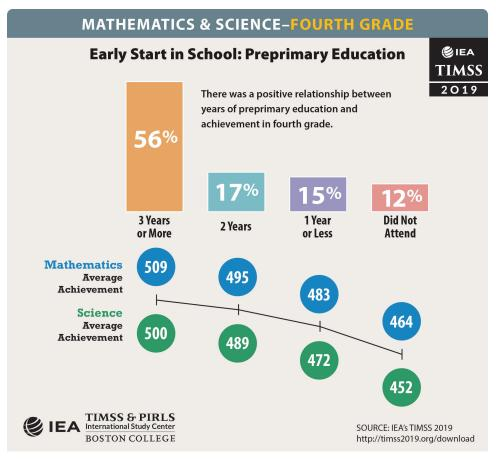


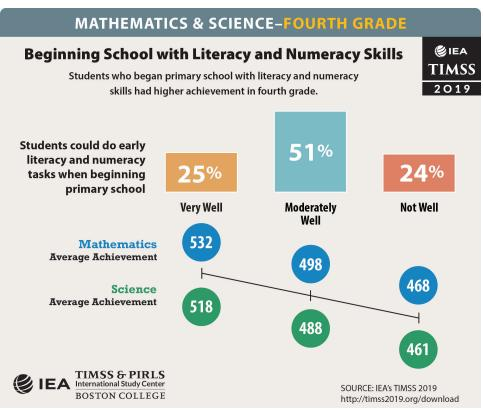
## AN EARLY START IN LEARNING

TIMSS shows the importance of early educational activities for later progress in primary school. Fourth grade students had higher achievement, on average, when their parents had engaged them in literacy and numeracy activities at an early age in the home, when the students had attended preprimary education, or when they had literacy and numeracy skills upon entering primary school.







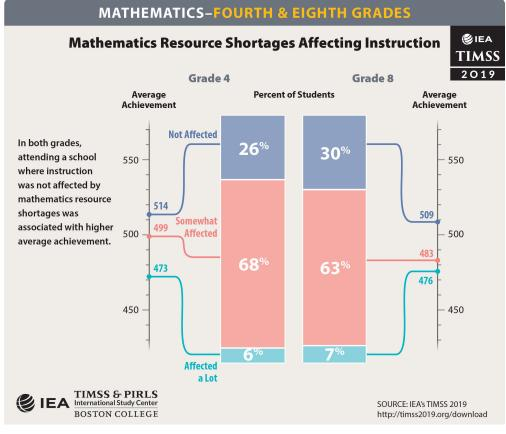


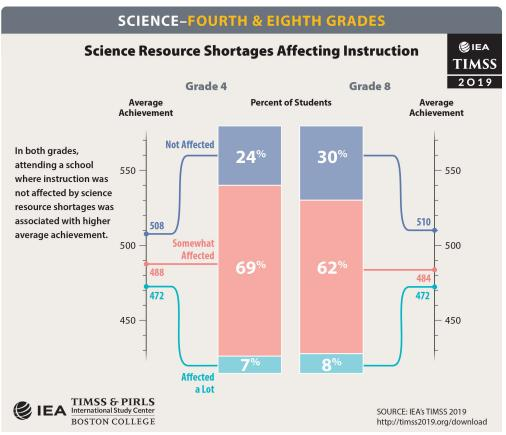




#### **SCHOOL RESOURCES**

Students attending schools with fewer resource shortages had higher average achievement in mathematics and science at both grades.



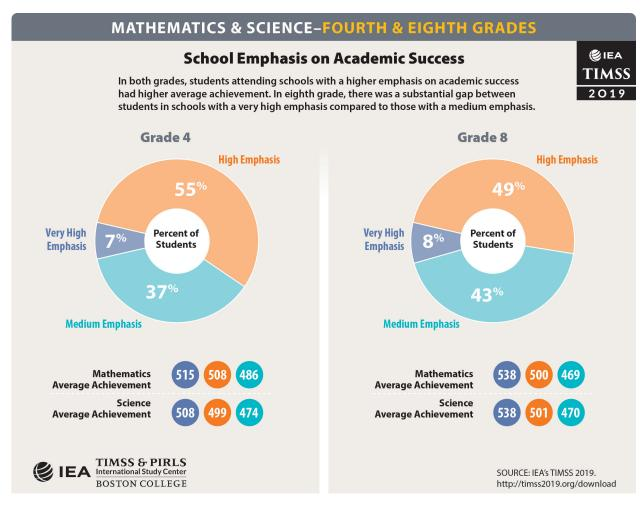






#### SCHOOL EMPHASIS ON ACADEMIC SUCCESS

More than half the students at both grades attended schools with a high or very high emphasis on academic success. Especially at the eighth grade, students attending schools with a higher emphasis had higher average achievement in mathematics and science. Schools emphasizing academic success have well prepared and highly skilled teachers, supportive parents with expectations for student success, and students who desire to do well and can meet the schools' academic goals.

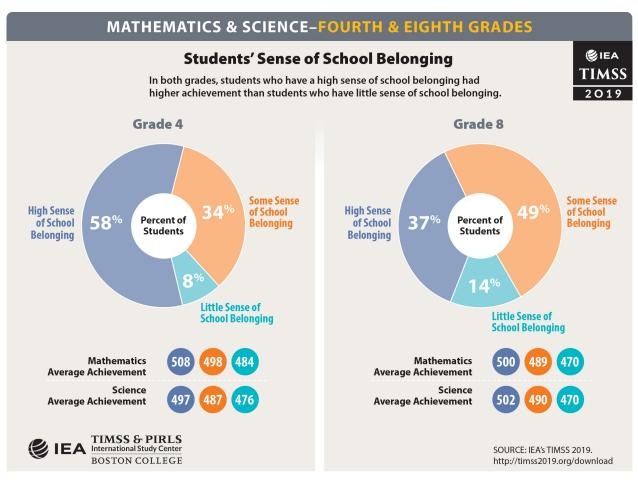






#### STUDENTS' SENSE OF SCHOOL BELONGING

In both grades, students with a higher sense of school belonging had higher average mathematics and science achievement. However, the percentage of students reporting a high sense of school belonging was 58 percent across the 58 countries at fourth grade and only 37 percent across the 39 countries at eighth grade.

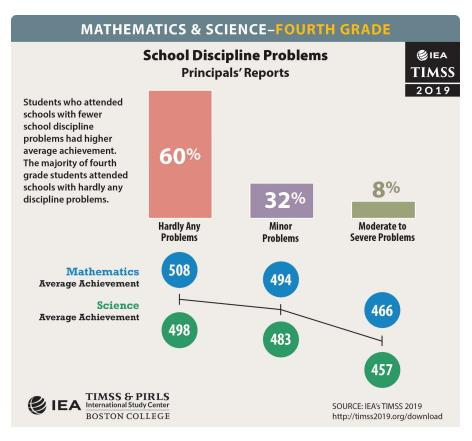


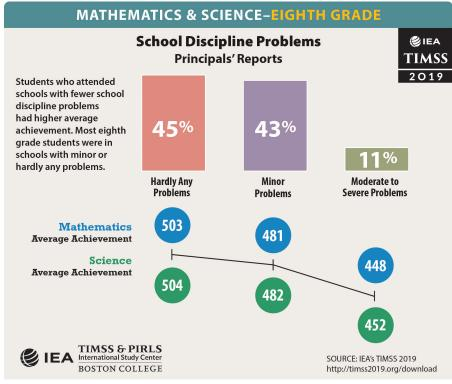




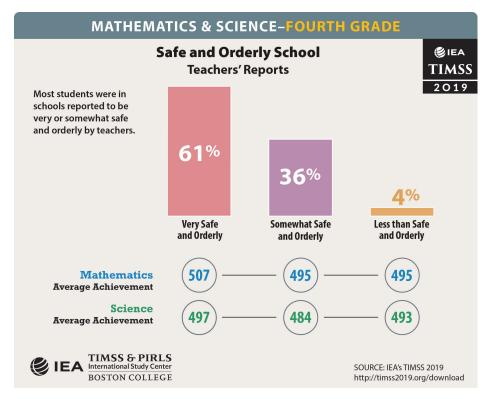
#### **SCHOOL DISCIPLINE AND SAFETY**

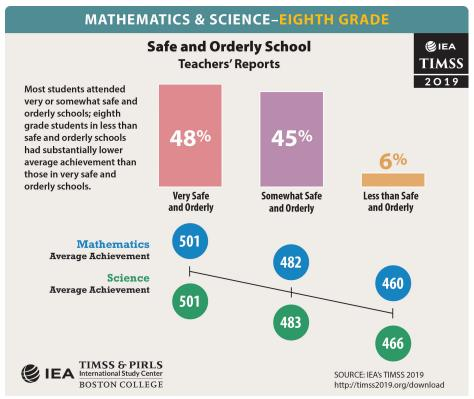
Most fourth and eighth grade students attended schools with well-disciplined and safe environments. Higher average achievement in mathematics and science was associated with attending schools with fewer school discipline problems and safer and more orderly school environments.





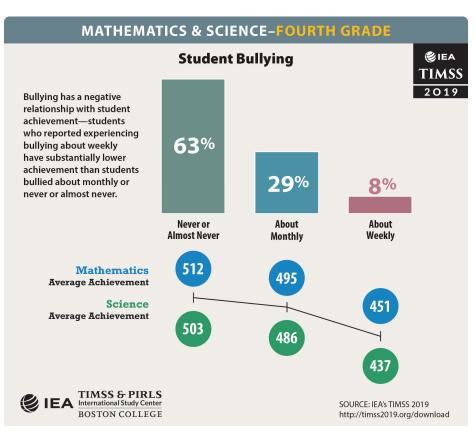


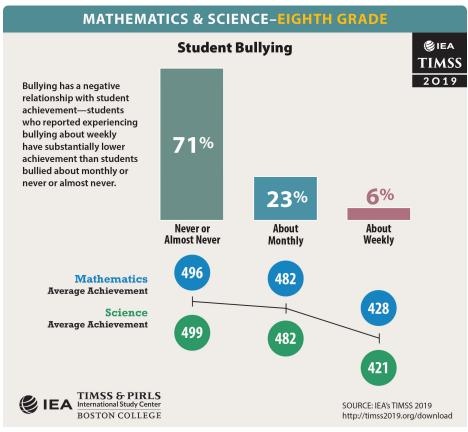






TIMSS asked students about how often they experienced various bullying behaviors by other students, including online cyberbullying, with more extreme behaviors included at the eighth grade. Higher average achievement was associated with students experiencing little or no bullying. At both grades, most students were never or almost never bullied, but the 6-8 percent of students that reported being bullied weekly had considerably lower average achievement.





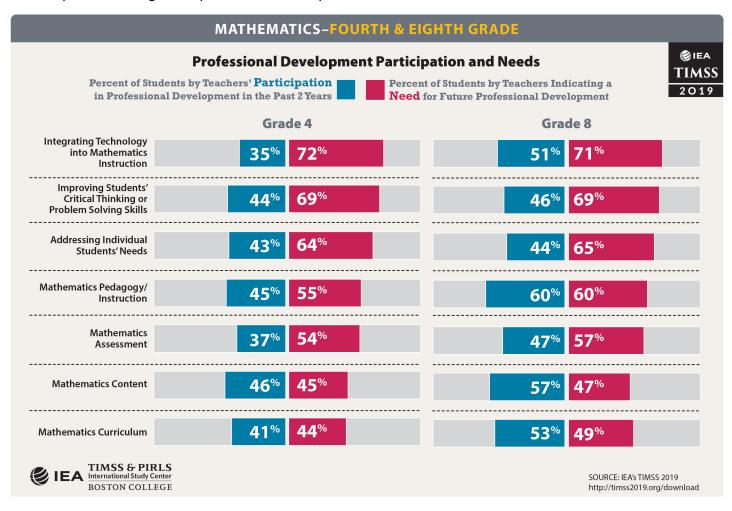


#### **Classroom Contexts**



#### **TEACHERS' PROFESSIONAL DEVELOPMENT NEEDS**

Teachers reported a sizable gap between their professional development needs and their recent professional development opportunities when asked about integrating technology into instruction and improving students' critical thinking skills. Although in general less than half the students had teachers who reported participating in such professional development, about 70 percent had teachers who reported needing future professional development in these areas.





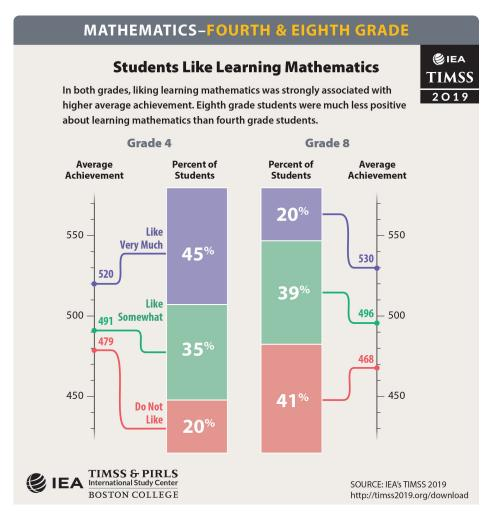
#### **SCIENCE-FOURTH & EIGHTH GRADE ØIEA Professional Development Participation and Needs** TIMSS Percent of Students by Teachers' Participation Percent of Students by Teachers Indicating a 2019 in Professional Development in the Past 2 Years **Need** for Future Professional Development Grade 4 **Grade 8** Integrating Technology **50**% 68% 70% into Science Instruction Improving Students' 45% 36% 68% **Critical Thinking or** Inquiry Skills -----**Integrating Science** 31% 62% with Other Subjects\* Addressing Individual 44% 66% 33% Students' Needs Science Pedagogy/ **59**% 33% **57**% 60% Instruction **28**% 54% 46% **58**% **Science Assessment** -----35% 54% **Science Content** 49% Science Curriculum 34% **52**% FIRA TIMSS & PIRLS International Study Center BOSTON COLLEGE \*Asked at fourth grade only SOURCE: IEA's TIMSS 2019 http://timss2019.org/download



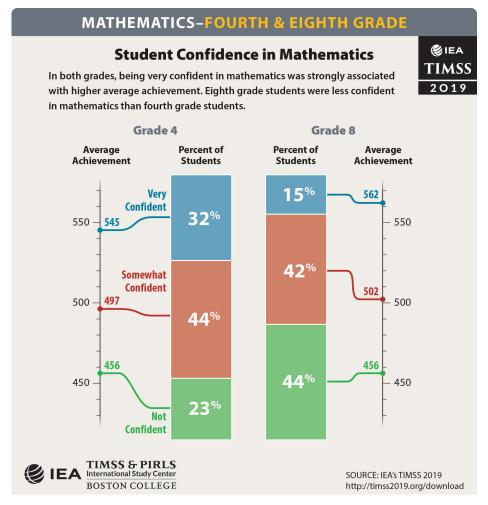


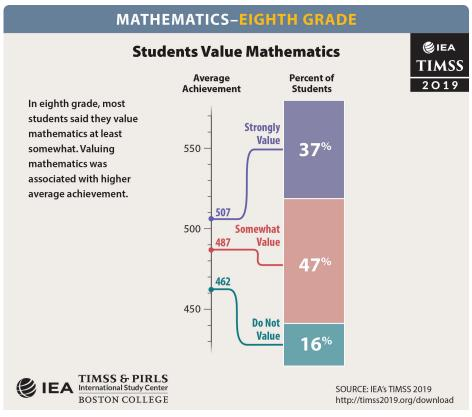
#### STUDENTS' ATTITUDES TOWARD MATHEMATICS

In the fourth and eighth grades, liking learning mathematics and feeling confident in mathematics were strongly associated with higher average achievement. Although students generally had positive attitudes, the percentage who do not like learning mathematics was higher in eighth grade than fourth grade (41% compared to 20%). Similarly, students who feel confident in mathematics have higher average achievement than those who do not, but again, the percentage not confident was higher in eighth grade than fourth grade (44% compared to 23%). However, most eighth grade students (84%) reported valuing mathematics at least somewhat.







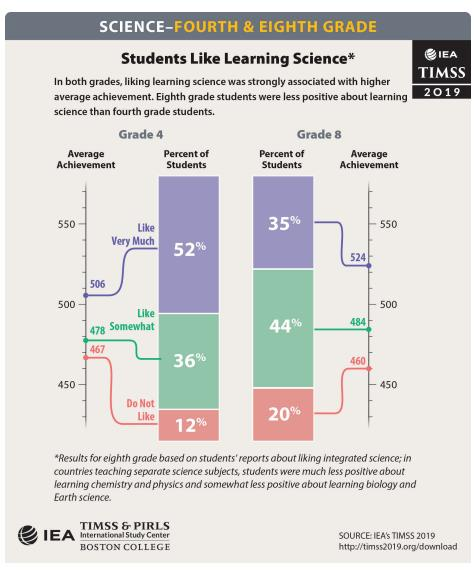






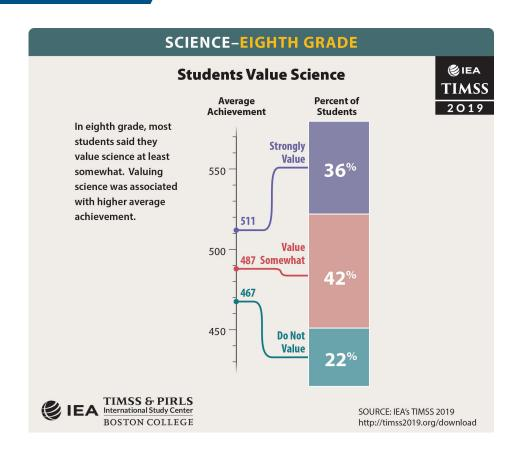
#### STUDENTS' ATTITUDES TOWARD SCIENCE

In the fourth and eighth grades, liking learning science and feeling confident in science were strongly associated with higher average achievement. However, there was a higher percentage of students with positive attitudes in the fourth grade (52% very much like science) compared to the eighth grade (35%). The percentage very confident in science also was higher at the fourth grade than the eighth grade (38% compared to 23%). Moreover, 22 percent of eighth grade students reported that they do not value science.





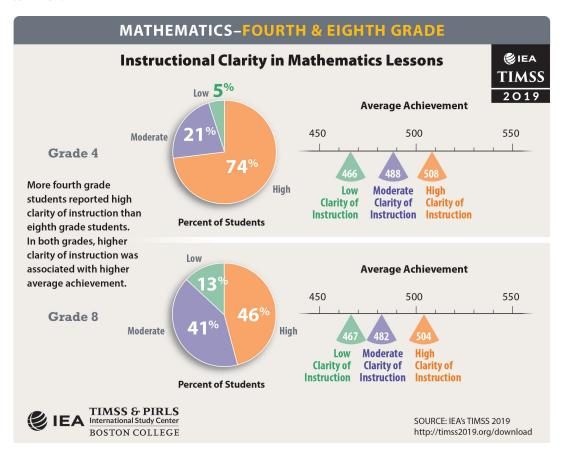
#### **SCIENCE-FOURTH & EIGHTH GRADE ØIEA Student Confidence in Science\*** TIMSS In both grades, being very confident in science was strongly associated 2019 with higher average achievement. Eighth grade students were less confident in science than fourth grade students. **Grade 4 Grade 8** Average Percent of Percent of **Average** Achievement Students Students Achievement 23% Very Confident 38% 547 550 550 **520 39**% Somewhat 500 500 500 Confident 456 453 38% 450 450 19% Not Confident \*Results for eighth grade based on students' reports about their confidence in integrated science; in countries teaching separate science subjects, students were less confident in chemistry and physics and somewhat more confident in biology and Earth science. TIMSS & PIRLS International Study Center SOURCE: IEA's TIMSS 2019 BOSTON COLLEGE http://timss2019.org/download





## **INSTRUCTIONAL CLARITY**

Students were asked about the clarity of their teachers' instruction in mathematics and science. For example, students were asked whether they know what their teacher expects them to do, if their teacher is easy to understand, has clear answers to their questions, is good at explaining mathematics or science, or does a variety of things to help the students learn. As anticipated, higher student achievement was associated with greater clarity of instruction in both subjects and grades. About three-quarters of fourth grade students reported their teachers had high instructional clarity, but less than half the eighth grade students did so.





# **TIMSS 2019 HIGHLIGHTS**

